# ROBUST. COMPATIBLE. RELIABLE.

Mechanical and hydraulic quickcouplers and attachments for mini and compact excavators.



# AN IDEA THAT HAS CONQUE **RED THE MARKET.** AND IT ENSURES YOU INVEST-MENT SECURITY, FLEXIBILITY AND PRODUCTIVITY.

**60 YEARS OF LEHNHOFF** 



## MARKET-LEADING SYSTEM

The Lehnhoff system of mechanical and hydraulic quickcouplers was introduced 30 years ago. guick couplers has since conquered the market. Thanks to the always up-to-date database kinematics data of all excavator types on the market, the retention of the original bucket the original bucket in and out tipping angles is always guaranteed. A real plus for Lehnhoff customers.



## INCREASED PRODUCTIVITY

through faster equipment changes and more diverse applications that speed up the completion of construction projects and create time savings for other projects.



## **UNIVERSAL STANDARD**

With the guickcoupler on the excavator and the adapter on the attachment, Lehnhoff has created a universal interface that allows the use of all attachments on different excavator makes and that has now been installed in over 200,000 excavators.



## BETTER MACHINE UTILIZATION

due to more diverse application possibilities. Tool changes - even with short work cycles increase efficiency.



## HIGHER CHANCE OF SURCHARGE

public tenders, because they promise more economical project execution due to the more efficient use of the excavator and the personnel. Added to this is the expansion of your company's range of services. Work cycles increase efficiency.



thanks to certified manufacturing process to ensure accuracy of fit and function. Longevity is also increased by protecting the machine and attachments, as the tools are always used as intended, resulting in lower maintenance requirements.















Page 7





Page 8

Quickcouplers for micro and mini excavators 1-6 t

Page 10



## **30 YEARS OF LEHNHOFF SYSTEM**

## QUICKCOUPLERS SOLD



as versatile excavators are increasingly being included as a criterion in the evaluation of





Quickcoupler for compact excavators 6 - 12 t



Attachments for Excavators 1-12 t

# LEHNHOFF QUICKCOUPLERS AND **ADAPTER SYSTEMS.** STANDARD AND BENCHMARK IN THE MINI AND COMPACT EXCAVATOR CLASS.

### QUICK COUPLER ADAPTER SYSTEM WITH FIXED, BACKLASH-FREE CONNECTION AND AUTOMATIC ADJUSTMENT

- Long service life thanks to robust cast steel housing, all contact surfaces precisely CNC-machined
- Reliable and durable: Automatic adjustment for backlash-free connection of guickcoupler and adapter
- Minimal loss of tensile strength due to low overall height
- Long service life and low maintenance due to sealed locking mechanism
- Available for all excavator brands and all suspensions



Firmly connected: Lehmatic quickcoupler and adapter



All Lehmatic quickcouplers are optionally available with load hooks (3 - 5 t permissible load)


Locking mechanism/ -hydraulics protected in sealed housing

Precisely machined coupling claws

Adapter with locking plate and coupling shaft

# THE NEW WORK SAFETY **STANDARD DOUBLE LOCK.** FOR ALL HYDRAULIC QUICKCOUPLERS (HS).

The standard Double Lock safety mechanism prevents the attachment from falling in the event of an incorrect locking procedure.

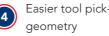


Newly developed locking mechanism with safety claw (Double Lock)

(2)

Optical locking indication via indicator pin

Low wear thanks to larger surface on the widened pick-up claws



Easier tool pick-up due to optimized claw

New: Emergency unlocking (5)

Compatible with existing Lehnhoff adapters

### FAST AND CONVENIENT ATTACHMENT CHANGE

Lehnhoff quickchange systems enable the excavator operator to change tools within 1 minute. Without the help of a colleague. When using a hydraulic control circuit, even conveniently from the cab.



BG-BAU-eliaible EuroTest certified Exceeds all safety standards (EN 474, ISO 13031)

### CONVINCING SAFETY FEATURES OF THE CERTIFIED DOUBLE LOCK



- Drop safety device prevents the attachment from falling down in case of incorrect locking.
- Safety claw positively encloses the pick-up shaft immediately after the lock is actuated and prevents complete loosening of the attachment in any position.
- New indicator pins provide information on the position of the locking pins at all times.
- Wear-resistant thanks to robust construction.

### DOUBLE LOCK - FUNCTIONALITY



Familiar insertion for locking



DL-Safety claw prevents the attachment from falling down



Possible unintentional false locking



Attachment secured in any bucket cylinder position

# **CREATE FOR FOR ALL BRANDS CONNECTIONS:** THE LEHNHOFF ADAPTERS.



### SO ALL ATTACHMENTS OF ALL BRANDS ARE GUARANTEED TO FIT

No matter which attachment of which brand you want to connect to your excavator: Lehnhoff adapters bring them together. Lehnhoff offers adapted Lehnhoff adapters for all common tools and attachments.

- Front: Pick-up shaft for the pick-up claws of the quickcoupler
- **Back:** High-precision locking plate with the two characteristic holes



Adapter frame for backhoe bucket and bucket conversion



Screw-on adapter for special drilling patterns/ hose routing



Welding adapter for welding to attachments



grippers of all types



THE SYMLOCK® ADAPTER FROM LEHNHOFF.

### THE SYMLOCK® ADAPTER QUICKLY TURNS A BACKHOE BUCKET INTO A HIGH BUCKET

With the Symlock® adapter, you can turn a backhoe bucket into a high bucket in a flash and vice versa - with a 180° rotation of the bucket. The characteristic latch plate and pick-up shaft on the adapter have been replaced by 2 symmetrically arranged pick-up shafts with flats for the latch surface and latch pin of the quick coupler. These allow both the conventional position in the adapter and a 180° rotated seat.

- All advantages of the Lehnhoff quickcoupler system are retained
- Ideal for:
- limited range
- material intake
- backfilling in front of walls
- excavation
- obstacles





Gripper adapter for holding



Backhoe bucket with Symlock® adapter

Ditch cleaning bucket with Symlock<sup>®</sup>-adapter

Symlock<sup>®</sup>-adapter allows for backhoe

bucket use ..



Screw adapter for demolition tools like hydraulic hammers, shears etc.



Special adapters, e.g. for load hooks

**Original Symlock**<sup>®</sup>: Der Standard mit dem Doppelnutzen – symmetrisch, praktisch, herausragend.




... as well as shovel bucket use with a 180°rotation





# **POWERTILT QUICKCOUPLERS** FOR MS AND HS. WORKING IN LOT WITH REAL 180°-WORKING AREA.



### QUICKCOUPLER WITH TILTING MOTOR

- Combines all the advantages of a quickcoupler and a tilting motor.
- Works versatile with attachments and digging buckets of all kinds and can attach to narrow buckets in particular
- The ideal solution e.g. for work in sewer construction or targeted material backfilling

### **ADVANTAGES**

- Enormous working range: Up to 2 × 90° tilting angle on both sides (180°)
- Including rotary pass-through for hydraulics (Powertilt)
- **Tilting** motor sealed and protected against damage
- High holding forces and robust design for the toughest applications
- Can be combined with all Lehnhoff quickcouplers
- On the excavator side optionally with direct attachment or quickcoupler attachment

### QUICKCOUPLER WITH POWERTILT MOTOR

Large tilting angle 2 × 90°, high holding forces, low maintenance

Rotating pass-through for 2 hydraulic lines. Simplest installation, compact design, protected protected hydraulic line due to omission of hose routing over the axis of rotation

One line used for opening

of the quickcoupler

(HS03H)

Tilt guickcoupler with direct attachment on the excavator side







Tilt quickcoupler with quickcoupler suspension on excavator side (sandwich)

# **QUICK COUPLER FOR MICRO AND MINI EXCAVATORS** FROM 1 TO 6 TONS.



# THE MS01 AND MS03 MECHANICAL **QUICKCOUPLERS FOR EXCAVATORS 1 TO 6 TONS.** ATTACHMENT CHANGE IN NO TIME.

### MECHANICAL QUICK COUPLER (MS) WITH NEW 180° LOCKING MECHANISM

- Quick, easy and safe locking with socket wrench and only 180° shift travel
- No need to set or readjust the connection
- Self-locking dead center locking mechanism, sealed in housing
- Optionally available with load hook (2t/3t)

Simple and safe locking due to 3-flight threaded spindle with dynamic pitch and dead center.



## 1–6 t


**Patented quick-locking** mechanism with safe dead center mechanism in ultra-compact mini housing.



# THE HYDRAULIC QUICKCOUPLERS FOR EXCAVATORS 1 TO 6 TONS. **CONVENIENT CHANGING** FROM THE DRIVER'S CAB.

### HYDRAULIC QUICKCOUPLERS (HS) FOR EXCAVATORS 1-6 T (HS01/HS03)

- Convenient changing from the driver's cab
- Operator activates the control valve via unlockable toggle switch and locks/unlocks the quickcoupler at the push of a button
- The quickcoupler is always locked securely and backlash-free by permanent spring pressure application
- Unlocking hydraulically via single-acting cylinder
- Optional safety assistance system Lehnhoff Safety Control (LSC) only one line required for unlocking




### HYDRO-BLOCK-QUICKCOUPLER (HSH)

- Convenient changing from the driver's cab
- Always secure locking due to permanent spring pressure with additional hydraulic locking of the locking bolts for stronger mini-excavators from 4.8 t and heavy-duty tools such as hydraulic hammers
- Unlocking hydraulically via single-acting cylinder
- Optional safety assistance system Lehnhoff Safety Control (LSC)

Additional locking by defined hydraulic blocking of the piston with lowering brake valve. Nevertheless, as with HS03, only one hydraulic line required.

Cylinder chambe

for hydraulic blocking



For coupling hydraulic attachments from the cabin: HS03V

# FULLY HYDRAULISCH. FULLY AUTOMATIC. **FULLY CONVINCING.**

More at voll.lehnhoff.de







# **QUICK COUPLER FOR COMPACT EXCAVATORS** FROM 6 TO 12 TONS.



# **THE MS08 MECHANICAL QUICKCOU-PLERS FOR EXCAVATORS** 6 TO 12 TONS. ATTACHMENT CHANGE IN NO TIME.

### MECHANICAL QUICKCOUPLERS (MS)

- Simple, fast and secure locking by hand using a socket wrench
- Long service life of the quickcoupler system due to the automatic adjustment in the adapter
- High functional safety due to locking via dead center
- Long service life and low maintenance due to sealed locking mechanism
- Optionally with 1 load hook

Proven, solid and simple 120° locking via toggle lever principle.



Locking Pins Retracted



Socket wrench turned 120°, quickcoupler securely locked over dead center

## 6–12 t


# THE HS08 HYDRAULIC QUICK COU-**PLERS FOR EXCAVATORS** 6 TO 12 TONS. **CONVENIENT CHANGING** FROM THE DRIVER'S CAB.

### HYDRAULISCHER SCHNELLWECHSLER (HS)

- Convenient changing from the driver's cab
- Driver activates the control valve via unlockable toggle switch and locks/unlocks the guickcoupler at the push of a button
- Always safe holding position of the lock due to constant pressurization and integrated safety valve on the hydraulic cylinder
- High functional safety due to sealed locking mechanism/hydraulics, optional safety assistance system Lehnhoff Safety Control (LSC)
- 2 hydraulic lines required for locking/unlocking


Double-acting hydraulic locking and unlocking function with safety valve and Double Lock.

> Visual interlock indicator, visible from driver's cab, indicator pin extended



Unlocked: Locking Pins Retracted


Visual interlock indicator, visible from driver's cab, indicator pin retracted



Safely locked: Hydraulic cylinder with integrated safety valve and constant pressurization



# FROM EXCAVATION TO LEVELING. THE ROBUST AND FLEXIBLE BUCKETS FROM LEHNHOFF.



### MINI BASIC BUCKET (MBL)

The MBL standard quality backhoe bucket is ideal for all common light to medium duty applications such as digging, grading, backfilling and loading.

- Good filling properties and easy emptying due to LH double-conical design
- Bottom inside made of \$355 steel
- Blade made from 400-HB steel
- Screwed fork teeth
- Optionally with Lehnhoff or Symlock® adapter
- Bucket safety tab included

### BASIC BACKHOE BUCKET FOR MINI EXCAVATORS 1 – 6 T

		MB	L 1	MB	L 2	ME	3L 3	MB	L 4		
	excavator	1-1	,5 t	1,6-	2,5 t	2,6-	3,5 t	3,6-	4,9 t		
	Cutting width	SAE	KG	SAE	KG	SAE	KG	SAE	KG	S	
	250 / 3 Z	26	38								
	300 / 3 Z	30	39	40	49	60	74	70	80	8	
	400 / 3 Z	40	49	60	57	70	84	100	90	1	
	500 / 3 Z	50	53	80	65	100	95	130	104	1	
	600 / 4 Z	60	62	97	72	130	108	160	114	1	
	800 / 5 Z					180	129	230	139	2	
	1000 / 5 Z									3	

Cutting width (mm), Z = teeth, SAE = content (I), KG = weight (kg)

### MBL S WITH EXTENDED CUTTING EDGE / WITHOUT TEETH

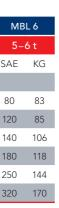
The MBL S Basic backhoe buckets in standard quality have no teeth, but a cutting edge that is extended by approx. the length of the teeth. Ideal for all light to medium-duty cable and duct work.

- Good filling properties and easy emptying due to LH double-conical design
- Bottom inside made of S355 steel
- Extended blade made from 400-HB steel, approx. 10 % more content compared to MBL
- With Symlock® adapter
- Bucket safety tab included

### MBL S CUTTING EDGE / WITHOUT TEETH FOR MINI EXCAVATORS 1

	MBL	.15	MBL	2 \$	MBI	_ 3 S	MBI	_ 4 S	
excavator	1–1	,5 t	1,6-	2,5 t	2,6-	3,5 t	3,6 -	4,9 t	
Cutting width	SAE	KG	SAE	KG	SAE	KG	SAE	KG	S
250	29	33							
300	33	36	44	43	62	71	70	80	8
400	44	43	66	51	83	82	100	90	1
500	55	49	88	58	110	94	130	104	1
600	66	55	107	66	140	106	160	114	1
800					198	130	230	139	2
1000									3

Cutting width (mm), SAE = content (l), KG = weight (kg)






	6	т
-	Ο	

MBL	MBL 6 S							
5-	6 t							
AE	KG							
38	84							
32	97							
54	110							
98	123							
75	149							
52	175							



# **SHOWING TEETH ON THE CONSTRUCTION SITE.** THE PREMIUM BACKHOE AND SORTING BUCKETS FROM LEHNHOFF.



### SORTING BUCKETS MSL1 TO MSL6, CSL5, CSL10, CSL12

For separating all types of coarse and fine material. MSL version for mini-excavators with plasma-fired bottom, CSL version with bottom made of solid rectangular lattice bars.


- Robust bucket design in the versions for mini excavators (MSL) and compact excavators
- CSL: bottom made of solid rectangular lattice bars  $30 \times 20$  mm, bar spacing 60 mm
- MSL: Optionally burnt-out perforated floor made of 400 HB steel, hole spacing approx. 50 mm or floor made of solid rectangular lattice bars

### SORTING BUCKETS FOR MINI ECXAVATORS UP TO 6 T

	MS	L 1	MS	L 2	MS	L 3	MS	L 4	MS	L 6
excavator	1–1,9 t		1–1	1–1,9 t 2,6–3,5 t 3,6		3,6-	-5 t	5,1–6 t		
cutting width	SAE	KG	SAE	KG	SAE	KG	SAE	KG	SAE	KG
600 / 4 Z	60	58	100	65	127	90	162	100		
800 / 5 Z							800	120	250	125
1000 / 5 Z									320	143

cutting width (mm), SAE = content (I), KG = weight (kg)

You have the choice: MSL with either plasma-fired base or solid rectangular grid bars.



### SORTING BUCKETS FOR COMPACT EXCAVATORS 6 TO 12 T

	CSL 5 6,1-8 t		CSL	. 10	CSL 12	
excavator			8,1-	10 t	10,1-	-12 t
cutting width	SAE	KG	SAE	KG	SAE	KG
800 / 5 Z	300	245				
1000 / 5 Z			460	295		
1200 / 6 Z					620	355

### PREMIUM BACKHOE BUCKETS MTL1 TO MTL6, CTL5, CTL 10, CTL12

Like the large buckets from Lehnhoff, the MTL and CTL backhoe buckets for mini and compact excavators meet the highest quality standards and are also designed for the toughest applications.

- Highest quality materials and unique weld quality for highest efficiency and durability
- Optimum filling and draining properties enable reduced fuel consumption
- Also available as version without teeth with advanced cutting edge

### PREMIUM BACKHOE BUCKETS FOR MINI ECXAVATORS UP TO 6 T

	MT	'L 1	MT	'L 2	MT	'L 3	MT	'L 4	
excavator	1-1	,5 t	1,6–	2,5 t	2,6-	3,5 t	3,6-	4,9 t	
cutting width	SAE	KG	SAE	KG	SAE	KG	SAE	KG	0
220 / 2 Z	23	30							
250 / 3 Z	26	35							
300 / 3 Z	30	38	40	47	56	68	66	74	
400 / 3 Z	40	42	60	58	75	78	96	80	
500 / 3 Z	50	46	80	66	100	90	130	92	
600 / 4 Z	60	54	97	71	127	97	162	99	
800 / 5 Z					180	116	230	124	4
1000 / 5 Z									1
tooth system	40	4F	40	4F	40	0F	40	0F	

cutting width (mm), Z = teeth, SAE = content (I), KG = weight (kg)

### MTL S BLADE WITHOUT TEETH FOR MINI ECXAVATORS UP TO 6 T

	MTL	. 1 S	MTL	. 2 S	MTL	_ 3 S	MTL	4 S	MTL	. 6 S
excavator	1 – 1	l,5 t	1,6 –	2,5 t	2,6 –	3,5 t	3,6 –	4,9 t	5 –	6 t
cutting width	SAE	KG	SAE	KG	SAE	KG	SAE	KG	SAE	KG
220	25	29								
250	29	31								
300	33	34	44	42	62	63	73	73	88	79
400	44	40	66	49	83	72	106	84	132	91
500	55	46	88	56	110	81	143	95	154	102
600	66	51	107	64	140	91	178	105	198	113
800					198	109	253	127	275	135
1000									352	157

SAE = content (l), KG = weight (kg)

New generation: With new Lehnhoff premium GetSharp tooth system for 15 % better penetration and less wear.



### PREMIUM BACKHOE BUCKETS FOR COMPACT EXCAVATORS 6 TO 12 T

	CTL 5		СТІ	CTL 10		. 12	
excavator	6,1-	-8 t	8,1-	10 t	10,1–12 t		
cutting width	SAE	KG	SAE	KG	SAE	KG	
400 / 3 Z	130	162	155	163	170	170	
500 / 3 Z	170	174	200	178	225	184	
600 / 4 Z	210	194	255	200	280	220	
800 / 5 Z	300	226	360	236	395	245	
900 / 5 Z	340	252	410	255			
1000 / 5 Z	380	280	460	285	510	310	
1200 / 5 Z					620	370	
tooth system	41	1F	U2	U20S		U20S	

MIL6							
5-	6 t						
AE	KG						
30	78						
20	87						

### CTL S BLADE WITHOUT TEETH FOR COMPACT EXCAVATORS 6 TO 12 T

	CTL	. 5 S	CTL 10 S		
excavator	6,1 -	- 8 t	8,1 -	10 t	
cutting width	SAE	KG	SAE	KG	
300	100	115			
400	142	135	175	150	
500	185	150	220	165	
600	230	165	280	185	
800	325	200	400	220	
900	370	215	450	235	
1000	415	230	510	245	

## THE UNIVERSAL TILTING BUCKETS MU4, CU5, CU10, CU12

Lehnhoff's universal tilting buckets for mini and compact excavators are ideal for material excavation as well as slope and grading work.

- Large tilting angle of 2 × 45°
- Good filling properties and easy emptying due to LH double-conical design (swing bucket with deep bucketlike shape)
- Blades and side blades made of Lehborit 5000 (500 HB)
- Smooth and sturdy bottom(400 HB)
- Optionally with Lehmatic, Symlock® or Variolock adapter
- Available with hydraulic cylinder (H), hydraulic rotary motor (M) or rigid version

## SCHWENKLÖFFEL

### FÜR MINIBAGGER 1 BIS 6 T

	MU 4	4 GH	MU 4 GM		
excavator	3,6-	-6 t	3,6-	-6 t	
cutting width	SAE	KG	SAE	KG	
1000	200	170	200	255	
1200	230	190	230	285	

cutting width (mm), SAE = content (l), KG = weight (kg)

### THE DITCH CLEANING BUCKETS MG09, MG1, MG2, MG4, MG6, CG5, CG10

- Large tilting angle of 2 × 45°
- Long bottom, optimal for profile work
- Round sides for perfect digging properties
- Blades and side blades made of Lehborit 5000 (500 HB)
- 1 hydraulic cylinder, > 5 t excavator incl. 2 hydraulic cylinders for optimum force distribution
- CG-Tilting bucket also available with rotary motor (M)
- Also available in rigid version

### NEW:

### DITCH CLEANING BUCKETS FOR MINI EXCAVATORS 0,5 TO 6 T

	MG	09	М	G 1	М	G 2	м	G 4	м	G 6
excavator	0,5-	0,9 t	1-1	l,9 t	2-2	2,5 t	2,6-	-5 t	5,1-	-6 t
cutting width	SAE	KG	SAE	KG	SAE	KG	SAE	KG	SAE	KG
700	35	68	200	255						
850			70	111						
1000			80	127	92	136	150	172		
1200			100	143	117	154	180	192	190	210
1400							208	214	220	231
1500							220	222		
1600									250	251

cutting width (mm), SAE = content (I), KG = weight (kg)



### SCHWENKLÖFFEL FÜR KOMPAKTBAGGER 6 BIS 12 T

	CU 5	5 GH	CU 5	GM	CU 1	0 GH	CU 10	0 GM	CU 1	2 GH	CU 12	2 GM
excavator	6,1-	-8 t	6,1-	-8 t	8,1-	10 t	8,1-	10 t	10,1-	-12 t	10,1-	-12 t
cutting width	SAE	KG	SAE	KG	SAE	KG	SAE	KG	SAE	KG	SAE	KG
1200	267	343	267	446	420	397	350	500				
1400	318	398	318	488	500	455	400	545	560	500	560	510

New compact shape with long bottom and cylinder protection.

### DITCH CLEANING BUCKETS FOR COMPACT EXCAVATORS 6 TO 12 T

	СС	G 5	CG	10
excavator	6,1-	-8 t	8,1-	10 t
cutting width	SAE	KG	SAE	KG
1500	280	328		
1600	300	340	380	350
1800			420	390

### GRADING BUCKET - IDEAL FOR USE ON ROTATORS / TILTROTATORS MP4, CP5, CP10

With a far-forward blade, double-conical side walls and optimized trapezoidal design, Lehnhoff grading buckets are ideal for grading and undermining work.

- Chamfered corners
- Long flat bottom and LH double conical design
- Thus optimum penetration behavior and fuel economy
- Good emptying

**Good clearance!** The new grading bucket

### GRADING BUCKET FOR MINI EXCAVATORS 1 BIS 6 T

	M	P 4
excavator	2,6-	-5 t
cutting width	SAE	KG
1000	200	170
1200	230	190

### GRADING BUCKET FOR COMPACT EXCAVATORS 6 BIS 12 T

	CF	° 5	СР	10
excavator	6,1-	-8 t	8,1-	10 t
cutting width	SAE	KG	SAE	KG
1000	200	255		
1200	230	285	290	275

cutting width (mm), SAE = content (I), KG = weight (kg)



## **GRIPPING EVEN MORE POWERFULLY.** THE SORTING GRABS FROM LEHNHOFF.

**Big mouth with firm bite:** Large opening width and high closing force with low wear

### DEMOLITION AND SORTING GRABS MSG30, MSG60, CSG100, CSG120

The Lehnhoff demolition and sorting grabs are suitable for sorting, loading, setting stones and grabbing wood. They feature a very robust and at the same time compact design as well as large opening widths and shell volumes and convince by high closing, turning and holding forces.

- Rotation angle 360° endless
- Robust construction for long service life
- Interchangeable screw-on blade
- Maintenance-friendly: All lubrication points accessible in one position
- Gripper shells closed or with bars available on request
- Including Lehmatic screw-on adapter
- Optionally with Variolock adapter, direct suspension or adapter for all common quick couplers

## SORTING GRABS FOR MINI EXCAVATORS 1 TO 6 T

	MSG 30	MSG 60
excavator	2,6-3,5 t	5–6 t
Opening dimensions (mm)	1137	1350
Shell width (mm)	650	650
Height without adapter	703	975
Closing force (kN)	12	26
Weight (kg)	210	425
Content (I)	100	140
Operating pressure (bar)	320	320
Operating pressure Rotation (bar)	120	120
Oil flow (l/min)	35	50
Oil flow Rotation (l/min)	20	20





Lehnhoff



### SORTING GRABS FOR COMPACT EXCAVATORS 6 TO 12 T

	CSG 100	CSG 120
excavator	8–10 t	10,1–12 t
Opening dimensions (mm)	1350	1750
Shell width (mm)	650	800
Height without adapter	975	1380
Closing force (kN)	26	41
Weight (kg)	425	870
Content (I)	140	325
Operating pressure (bar)	320	320
Operating pressure Rotation (bar)	120	140
Oil flow (l/min)	50	80
Oil flow Rotation (I/min)	20	40

# **ON THE NAIL.** THE RIGID ATTACHMENTS FROM LEHNHOFF.

### RIPPER TEETH MRZ1, MRZ3, MRZ6, CRZ8

The bionically optimized ripper teeth from Lehnhoff stand for efficiency and stability when ripping and loosening rock, stone and soil. With welded-on tooth tip. And with Lehmatic adapter. Ideal for:

- loosening of hard or frozen soils
- demolition work
- loosening rock and stone
- breaking up road surfaces and concrete slabs
- clearing work

### Learned from nature:

Bionically optimized design for particularly high stability (middle claw anteater).

### BIONIC RIPPER TEETH FOR MINI EXCAVATORS 1 TO 6 T

	MRZ 1	MRZ 3	MRZ 6
excavator	1,8 t	1,8–3,5 t	3,6-6 t
adapter size	SW01	SW03	SW03
tooth radius (mm)	500	550	650
weight (kg)	32	60	63

### **BIONIC RIPPER TEETH**

FOR COMPACT EXCAVATORS 6 TO 12 T

	CRZ 8
excavator	6–12 t
adapter size	SW08
tooth radius (mm)	750
weight (kg)	124

### CLEARING RAKE MRR10, MRR60, CRR80

The Lehnhoff clearing rake was developed for forest and landscape maintenance as well as clearing small rootstocks. Clearing material such as branches, tree tops and small rootstocks are swept up from the ground. The four-pronged clearing rake can be attached to all common mini and midi excavators in no time at all using the Lehnhoff SW attachment. The bionic geometry (ripper tooth-like shape) ensures perfect force distribution and leads to optimal penetration of the soil.

- bionic geometry
- robust design
- durable due to perfectly coordinated use of materials (HB 400/HB 500)
- Symlock® adapter included



### CLEARING RAKE FOR MINI EXCAVATORS 1 TO 6 T

	MRR 10	MRR 60
excavator	1,8 t	2–2,5 t
adapter size	SW01	SW03
teeth	3	4
tooth radius (mm)	500	700
weight (kg)	150	175

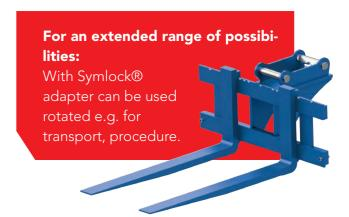
### CLEARING RAKE FOR COMPACT EXCAVATORS 6 TO 12 T

	CRR 80
excavator	6,1–12 t
adapter size	SW08
teeth	4
tooth radius (mm)	850
weight (kg)	265

### PALLET FORK MPG5, CPG10

Enables loads to be picked up on standard pallets due to adjustable forks.

- in various sizes for 1.8 to 2.4 t load capacity
- Lehmatic adapter or Symlock® adapter included



### PALLET FORK FOR MINI EXCAVATORS 5 TO 6 T

	MPG 5
excavator	5–6 t
adapter size	SW03
width (mm)	1100
fork arms (mm)	$1200 \times 100 \times 45$
weight (kg)	251
load capacity (t)	1,8

### PALLET FORK

FOR COMPACT EXCAVATORS 6 TO 12 T

	CPG 10
excavator	6,1–12 t
adapter size	SW08
width (mm)	1100
fork arms (mm)	1200 × 100 × 45
weight (kg)	265
load capacity (t)	2,4



### LEHNHOFF HARTSTAHL GMBH

Rungsstraße 10–15 | D-76534 Baden-Baden post box 11 01 65 | D-76487 Baden-Baden

Tel. +49 7223 966-0 Fax +49 7223 966-149

lehnhoff.de info@lehnhoff.de

Hotline sales: +49 7223 966-140

### YOUR LOCAL DEALER: